

Tree-based Multi-channel Communication with Interference Avoidance using Dynamic Channel Switching in Wireless Sensor Network

Mohd. Noor Islam* Associate Member Sunwoong Choi,* Yeong Min Jang* Lifelong Members

ABSTRACT

In centralized control sensor network, tree-based multi-channel communication overcomes the recurrent channel switching and makes possible to transfer data simultaneously from different sources. In our paper, we propose a greedy algorithm named as NIT (Non-Intersecting Tree) that the trees can avoid inter-tree interference. We also propose channel switching technique by which trees can avoid link failure or area blocking due to external interference locally without rerunningthe algorithm and without interrupting the whole network. At first we applied our algorithm for a random topology and then we evaluate the performance of the network using NS-2 simulator. The results show that with the increasing of channel the throughputand delivery ratio are increased significantly. We got better performance than a using a recent proposed Tree-based Multi-Channel Protocol (TMCP).

Key Words : Multi-channel Comm, Sensor Network, 간섭회피, 채널 할당, NS-2 Simulation

I. Introduction

In case of centralized control system the synchronization among the large number of nodes, data collection from different sources simultaneously becomes difficult using single channel because of collision and congestion. As a result, the throughput decreases for the network. Since data size of the sensor network is small and IEEE 802.15.4 specifies 16 non-overlapping channels within the 2.4 GHz, it is wise to divide the network into different small parts or making different paths for different sources to transmit data using various channels among 16 without using a single channel. Therefore, multi-channel communication is the key solution to get higher throughput with lower collision and simultaneous

data transfer. For multi-channel communication in wireless sensor network different node-based, component based^[8] and tree-based^[10] protocols have been proposed but there still needs more research to use all 16 channels efficiently. By this time, different MAC protocols MMSN [1], TMMAC^[2] and MCMAC^[3] have been proposed for wireless sensor network to use multi-channel. those node-based protocols, necessity of In recurrent channel switching and scheduling schemes to coordinate channel switching introduces difficulties to use multi-channel. So, tree-based channel assignment comes as a solution where the network can be divided into some trees and each tree is assigned with different channel among 16 channels.

Tree-based communication satisfies the reliable,

^{**} This research was supported by the MKE (Ministry of Knowledge and Economy), Korea, under the ITRC (Information Technology Research Center) support program supervised by the IITA (Institute of Information Technology Assessment) (IITA-2009-C1090-0801-0019).

^{※ 2009}년도 국민대학교 교내연구비를 지원받아 수행된 연구

^{*} Kookmin University, Korea, ((schoi, yjang)@kookmin.ac.kr) 논문번호: KICS2009-10-506, 접수일자: 2009년 10월 30일, 최종논문접수일자: 2009년 12월 17일

timely data transfer and increase the overall throughput of the network. However in tree-based inter-tree solution some problems arise like interference between two trees. intra-tree interference. Our experiment^[10] shows thatadjacent channels has interference though all 16 channels specified by IEEE 802.15.4, but non-overlapping and two channels away channels don't show interference.Intra-tree interference can be overcome using CSMA. These days external interference due to IEEE 802.11b/g is also a great challenge for channel assignment in wireless sensor network because the number of networks overlapping geographically increases and IEEE802.11b/g and wireless sensor network are using the same bandwidth. The main contributions of this paper are:

- 1. We propose a NIT algorithm by which we can divide the network into non-overlapped trees and each tree can be handled separately without interrupting the whole network.
- 2. We propose a way of channel assignment for the trees and a dynamic channel switching scheme to overcome external interference caused by IEEE 802.11 b/g locally.

The rest of this paper is organized as follows. In Section II, we explain related works. We propose the NIT based channel assignment and switching in Section III. We evaluate the performance of WSN after applying our algorithm as well as we compared the performance with TMCP in Section IV. Finally, Section V concludes the paper.

II. Related Works

A significant number of multi-channel MAC protocols^{[4]-[7]} have been proposed for WSNs. These protocols either require multiple radio transceivers at each node, or need certain kinds of control messages for channel negotiation. However, each sensor device is usually equipped

with a single radio transceiver, which cannot function on different frequencies simultaneously and the network bandwidth in WSNs is very limited and the data packet size is very small. Therefore, channel negotiation packets cannotbe ignored as small overhead. Recently, MMSN^[1], TMMAC^[2] and MCMAC^[3] are three new multi-channel MAC protocols designed especially for WSNs. They all try to assign different channels to nodes in a two-hop neighborhood to avoid potential interferences. Node-based protocols may not be suitable for WSNs in practice due to switching recurrent channel and scheduling coordinate channel switching schemes to introduces difficulties to use multi-channel. More recently, a component-based protocol in [8] is presented where it assigns channels to connect components in wireless ad hoc networks and, in [9], nodes dynamically select channels based on a control theory approach to achieve load balance among channels.

With similar favor but considering low interference and optimized throughput, a tree-based multi-channel assignment TMCP is proposed in [10], where inter-tree and intra-tree interference is also optimized. Their case was static and they considered orthogonal channels only to avoidinterference which limits to use up to 8 channels without considering the interference of all the bands of IEEE 802.11b/g. In our paper we also propose a tree-based channel assignment similar to them but we also considered dynamic channel changing due to avoid external interference caused by 802.11b/g and to use all 16 channels efficiently.

II. NIT based Channel Assignment and Switching

3.1 Node-based and Tree-based Channel Assignment

Tree-based multi-channel communication shows better performance thannode-based multi-channel communication. With node-based channel assignment schemes, a node typically has a

different channel from its downstream and upstream nodes. Within a multi-hop flow, nodes have to switch channels to receive and forward packets which can cause very frequent channel switching and potential packet losses. In order to avoid such packet losses, node-based protocols use negotiation or scheduling schemes some to coordinate channel switching and transmissions among nodes with different channels. They in [10] confirm that node-based protocols can improve communication performance, but have large performance degradation with time errors and it also shows that node-based protocols cannot provide reliable and stable communication services forhigh data rate traffic. One possible solution is to perform the time synchronization operation periodically. time synchronization However, protocols in WSNs can be costly, consuming bandwidth extra and power, which makes frequently re-synchronizing impractical, especially for high data rate applications or for dense and larger networks.

Tree based channel assignment can avoid coordination complex schemes by reducing channel switching and communication among nodes with different channels a coarse-grained channel assignment strategy. Tree divides network into different parts for getting data in sink node from different node at a time. However, with a single channel, transmission collisions within the tree and flow congestion at nodes greatly decrease performance. the network There may have intra-tree interference which can be overcome using CSMA.

3.2 NIT based Channel Assignment

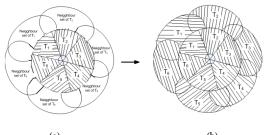
We propose a new tree formation and channel assignment algorithm. We considered 1) flexibility of changing channel when link failure and area blocking due to external interference 2) Inter-tree interference and 3) efficient use of all 16 channels. The tree formation according to our algorithm and our proposal for channel assignment is explained below:

3.2.1 Non-intersecting tree formation

According to NIT algorithm non-intersecting and non-overlapped trees are formed. This algorithm is for centralized control WSN communication. In any network the base station (BS) or sink will be at the center of the network. We assume that the BS is equipped with multi transceiver and the base station knows the position of each first hop nodes. We assume that the first hop neighbors are GPS facilitated sensors (i.e. GPS MTS420/400). Using a reference point BS will calculate the angle of each node position and then it will sort the nodes ascending order by angles. If the user wants to use k channel then the BS will divide the nodes into k parts. It will then make knumber of trees rooted from the BS and will include those nodes into it. Each tree will communicate with different transceiver in the BS through different channel.

In Figure 1(a), 6 channels are used so the first hop nodes are divided into 6 parts. Nodes of each tree has neighbor set and the combined neighbor set is shown in the Figure 1(a) as neighbor of each tree. Each tree will then include non-shared neighbor nodes with other trees and the shared nodes between this tree and next tree. In Figure 1(b), T_1 to T_6 included neighbor nodes which are not shared with other trees. T_1 includes shared nodes between T_1 and T_2 and so on. By this way the non-overlapped tree will be formed.

The purpose of our algorithm is shown in Figure 2. Let assume one random topology is taken with a rooted at 'A'. The main intention of the algorithm is to divide the network into non-overlapped parts and to assign different



(a) (b) Fig. 1. (a) First level node division and inclusion in trees (b) Including of second level nodes into trees

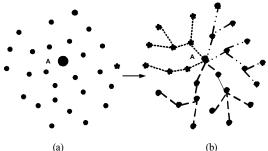


Fig. 2. (a) A simple Graph rooted at A before applying our algorithm (b) Output after applying our algorithm

channel for different pars as well as to control the contention in a node. In the Figure 2, three channels are used, so the graph is divided into three trees. The trees are separated using different kinds of lines.

Whenever the neighbor nodes will make link with the parent node that time each node will select that parent among all parents which will have the least number of neighbors after connecting that node. By this way the contention in each node in a tree is considered and decrease in this algorithm.

In our algorithm, we assume a graph G = (V,E), a root r. This algorithm first applies a Breadth-First search algorithm to compute a fat tree rooted at the base station [11]. By this way every node in one level will have the information of nodes of the next level. First, nodes keep their height and have multiple parents on the fat tree. Second, the fat tree is actually a shortest path tree, where branches from the base station to each node are paths with the least hop count, because we use a BFS strategy to build the tree.

NIT Tree Formation Algorithm



- **Input:** k is the total number of channels. A graph G=(V,E), root r.
- **Output:** For each node u, let c_u denotes u's channel, p_u denotes u's parent and N_u denotes its neighbor set. Assume the number of first hop neighbor is n_0 . Use BFS-fat-tree algorithm to construct a fat-tree with rooted at r. Let the

position of root is (x, y) and a reference point is (x_1, y_1) , where $x_1 =$ $(x-2), y_1 = y.$

1. **for**
$$i = 1$$
 to k

- 2. $T_i = \{r\}$
- 3. end for

Tree formation:

- level = 14.
- 5. $node_{list} = \{u | height(u) == level\}$
- 6. for each node *u* in *node_list* do
- 7. $p_u = r$
- 8. calculate the angle of u w.r.t. reference point.
- 9. end for
- 10. sort *node list* in ascending order by node's angle.
- 11. $d = n_0/k$
- 12. for i = 1 to k
- 13. P_i includes the ((i-1)(d+1))-th node to the (id)-th node of node_list.
- $T_i = T_i \cup P_i$ 14.
- 15. end for
- 16. level = 2
- 17. repeat
- 18. $node_{list} = \{u | height(u) == level\}$
- 19. $C_i = \emptyset$
- 20. for i = 1 to k
- 21. for each node u in P_i do
- 22. $C_i = C_i \cup (N_u \cap node_list) // all the$ neighbor nodes in P_i
- 23. end for
- 24. end for
- 25. for i = 1 to k
- $C_i^{ns} = C_i ((C_{i-1} \frown C_i) \spadesuit (C_i \frown C_{i+1}))$ 26. // Non-shared neighbor nodes for each tree // For simplicity, $C_0 = C_k$ and $C_{k+1} = C_1$.
- 27. end for
- 28. for i = 1 to k
- 29. $C_i^s = C_i \cap C_{i+1} R_i = C_i^{ns} \cup C_i^s T_i = T_i \cup R_i$
- sort R_i in ascending order by the number 30. of node's parents in P_i .
- 31. for each node u in R_i do
- 32. $p_u = v$, v is the node which has the least number of children among u's parents in P_i . 33.
- end for
- 34. $P_i = R_i$
- 35. end for
- 36. level ++;

until level > the maximum height of the tree 37. -------

Theorem 1: Trees are non-intersecting and non-overlapping.

Theorem 2: The time complexity of the algorithm is $O(d \ k \ p^2)$ where d is the diameter of the graph, the maximum number of nodes in \mathbf{R}_i is, $p = N(\mathbf{R}_i)$, where, $n/k \le p < n$ and k is the number of channels.

3.2.2 Channel assignment

After constructing the tree, the BS will assign the channels for the trees. User can set the channels for the trees but if the user wants to have the option for dynamic channel switching then the user needs to follow our channel order. If any user wants to use knumber of channels the user can select the channels such a way that no two adjacent trees will get adjacent channels. If the user use odd number of channels like 11, 1 3,..., 25, after that they can use even channels to avoid the inter-tree interference. But whenever the user uses at first the odd channels after that even channels, at the time of selecting channel 12 (number of channels k = 9), it will create the situation for inter-tree interference between 11 and 12. So, at that time the user can select 14 instead of 12. When k=10 then the user can select 12 and 14. By this procedure user can avoid inter tree interference.

In our case, as we concerning about dynamic channel switching we divided the channels into some groups to get the benefits of channel switching among the channels of that group in case of external interference. This groups and channel switching will be discussed in the dynamic switching section. According to our groups the order of the channels to assign for the trees is 15, 25, 20, 12, 17, 22, 14, 19, 24, 11, 16, 21, 26, 13, 18, 23. This algorithm is shown in the following Channel Assignment Algorithm. In our approach there is little more intra-tree interference than the TCMP algorithm. But using CSMA intra-tree interference can be overcome.

3.3 Dynamic Channel Switching

Each tree of the network overcomes the

interference caused by IEEE 802.11b/g by dynamic channel switching without interrupting the whole networks. According to our channel assignment, switching of channel is done by making different channel groups and selecting channels from that group to overcome external interference. We considered in our work the link failure or area blocking is happened bythe interference of IEEE 802.11b/g only because the number of networks overlapping geographically increases. Our mission is to tackle the external interference with dynamic channel switching without interrupting the whole network. We consider that IEEE 802.11b/g is not using channel number 14. It means that channel 26 of IEEE 802.15.4 has no external interference due to IEEE 802.11b/g. We divided all other 15 channels into five groups and channel 26 is kept in one group. As a result all 16 channels are divided into six groups. The groups are made because when any tree will get interference due to external source then the tree will choose another channel from that group to switch and it will decrease the complexity to choose the channel. It is certain that if any tree experiences interference due to IEEE 802.11b/g, it means that the tree may experience interference for four channels of IEEE 802.11b/g and the tree needs to switch into at least 4 channels away channel. We made the group such a way that the tree can switch to 5 channel away channel. The groups will be created by the equation $(a_i + 5n)$, where n = 1, 2, 3; i=1, 2, 3, 4, 5 and $a_i = \{11, 12, 13, 14, 15\}$. So the groups are $A = \{11, 16, 21\}, B = \{12, 17, 22\},\$ $C = \{13, 18, 23\}, D = \{14, 19, 24\}, E = \{15, 1$ 20, 25}, $F = \{26\}$. After assigning the channels for the tree according to our order if any tree faces interference then at first it checks its group what it has already known and switch to the next channel of the group. If all the channels of that group are already assigned for other trees then the tree will interchange the channel with the tree what is using the next channel. Let, a tree is using channel number 17. It may experience interference from channels 4, 5, 6, 7 of IEEE 802.11 b/g only because they are overlapped. The interference for channel 3 and 8 is negligible. When there is interference the tree cannot understand which channels are there. The tree needs to choose a channel which is beyond the band of all four channels. Those 4 channels are overlapped with the channel 14, 15, 16, 17, 18, 19, 20. The tree knows that it is in group B and it will select the next channel 22 that is beyond the band of all four channels whenever channel 22 is unassigned for any tree. If channel 22 is already assigned for other tree then the tree will interchange the channels. By this way, the tree can overcome the interference where the user of WLAN can choose any channels.

In this way the tree will overcome external interference. As each group has three channels so BS can select the other channel forthe tree if the next channel is already assigned and the other channel is free. In this case the nodes under the interference region will switch its channel two times to get the connection with the BS..

IV. Performance Evaluation

The performance of the network after applying our algorithm is evaluated using network simulator NS-2 (version 2.31). We took a graph of 152 nodes randomly distributed. We applied our algorithm to divide the graph into trees. We use IEEE802.15.4 for each tree to overcome intra-tree interference. We use "ns-random" function to run the simulation differently each time we run the simulation for 100s. The parameters that we considered to perform the simulation are shown in

Table 1. Simulation Parameters

Input parameters	
Simulation area	500mx500m
Traffic sources	TCP
TCP window	20
Number of nodes	152
Simulation time	100s
Size of data packets	40 Byte
Number of sources	16

the Table 1.

To evaluate the throughput performance we took 16 sources in the network and they all start to transmit data at a time and simultaneously for 100s. We changed the number of channels and took output for different cases. The throughput is calculated by summing up the throughputs of all transceivers. Figure 3 shows the throughput. It is observed that with the increase of channel number the throughput of the network is increased. It represents that with the increasing of channel network is diving into more parts and the probability of the source in different part increases, so the packets from different sources reach to the sink simultaneously through different channel with decreasing collision. From the Figure 3 it is clear that the throughput increased exponentially and using of 16 channels we can get maximum.

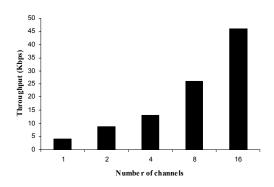


Fig. 3. Throughput with the increases of number of channels at fixed number of sources.

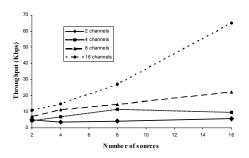


Fig. 4. Throughput for different number of channels and sources

Figure 4represents throughput with changing of number of sources. When 16 channels are used with the increase of source throughput is also increased and it shows the maximum throughput.

Figure 5 shows the delivery ratio with the increase of number of sources keeping the number of channel constant. When more number of channels is used the delivery ratio increased and the delivery ratio is a constant because the network is diving in more parts, so collision and contentions are also decreased. So packet drop is also decreased. In order to compare the performance with TMCP we took another topology of 47 nodes where the maximum number of neighbors of a node was 17. We set 16 sources to send data stream simultaneously. The sources started to send data packet at the same time. Traffic source was TCP. We applied

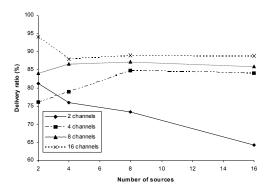


Fig. 5. Delivery ratio for different number of channels and sources

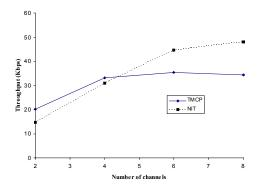


Fig. 6. Throughput with changing of number of channels for TMCP and NIT

both TMCP and NIT algorithm for the topology and the outcome of topology is simulated using NS-2 simulator.

From Figure 6 it is clear that the throughput for NIT is lower than TMCP whenever small number of channel is used but for higher number of channels the throughput is more than TMCP.

V. Conclusion

NIT algorithm is not only for making the trees for getting higher throughput but also provides the facility to overcome external interference due to IEEE 802.11b/g in tree-based multi-channel communication in sensor network. The evaluation of the network after implying our algorithm shows better result than other tree-algorithm. Even though the network is considered static,this algorithm can also be applicable for dynamic case where nodes are added or dying. In our approach all 16 channels can be used efficiently. And the most important contribution of algorithm is that the trees can overcome the external interference individually interrupting without the whole network.

References

- G. Zhou, C. Huang, T.Yan, T. He, and J. A. Stankovic, MMSN: Multi-Frequency Media Access Control for Wireless Sensor Networks," *IEEE INFOCOM*, 2006.
- [2] J. Zhang, G. Zhou, C. Huang, S. Son, and J. A. Stankovic, TMMAC: An Energy Efficient Multi-Channel MAC protocol for Ad Hoc Networks," *IEEE ICC*, 2007.
- X. Chen, P. Han, Q. He, S. Tu, and Z. Chen, "A Multi-Channel MAC Protocol for Wireless Sensor Networks," *IEEE CIT*, 2006.
- [4] J. So and N. Vaidya, "Multi-Channel MAC for Ad Hoc Networks: Handling Multi-Channel Hidden Terminals Using A Single Transceiver," ACM MobiHoc, 2004.
- [5] J. Li, Z. J. Haas, M. Sheng, and Y. Chen, "Performance Evaluation of Modified IEEE

802.11 MAC for Multi-Channel Multi-Hop Ad Hoc Network," *IEEE AINA*,2003.

- A. Tzamaloukas and J. J. Garcia-Luna-Aceves, "A Receiver-Initiated Collision-Avoidance Protocol for Multi Channel Networks," *IEEE INFOCOM*, 2001.
- [7] P. Bahl, R. Chandra, and J. Dunagan, "SSCH: Slotted Seeded Channel Hopping for Capacity Improvement in IEEE 802.11 Ad-Hoc Wireless Networks," ACM MobiCom, 2004.
- [8] R. Vedantham, S. Kakumanu, S. Lakshmanan, and R.Sivakumar, "Component based channel assignment in single radio, multi-channel ad hoc networks," ACM MobiCom, 2006.
- [9] H. K. Le, D. Henriksson, and T. F. Abdelzaher, "A control theory approach to throughput optimization in multi-channel collection sensor networks," ACM/IEEE IPSN, 2007.
- [10] Yafeng Wu, John Stankovic, Tian He, and Shan Lin, "Realistic and Efficient Multi-Channel communications in Wireless Sensor Networks," *IEEE INFOCOM*, April 2008.
- [11] Y. Wu and J. A. Stankovic, "Exploiting multi-channels in Wireless Sensor Networks," Tech. Rep., UVA,2007, http://www.cs.virginia. edu/yw5s/multi-channel.pdf.

Mohd. Noor Islam



Associate Member received his B.Sc. in Electrical and Electronic Engineering from Khulna University of Engineering and T e c h n o l o g y (K U E T) , Bangladesh in 2003. Then, he joined as a faculty member

in Electrical Electronic Engineering and department of Khulna University of Engineering and Technology (KUET), Bangladesh. He completed his MS from Wireless Networks and Communications Lab. of Kookmin University, Korea in August 2009. His current research interests focus on convergence networks, sensor network.

Sunwoong Choi



Lifelong Member received the B.S., M.S., and Ph.D. degree in Computer Engineering from Seoul National University, Korea, in 1998 and 2000, and 2005, respectively. He worked for Samsung Electronics between 2005 and

2007. Since 2007, he is with the School of Electrical Engineering, Kookmin University, Korea. His research interests include MAC and routing protocols for mobile wireless networks, network resource management, and future internet.

Yeong Min Jang



Lifelong Member received the B.E. and M.E. degree in Electronics Engineering from Kyungpook National University, Korea, in 1985 and 1987, respectively. He received the doctoral degree in Computer Science from the

University of Massachusetts, USA, in 1999. He worked for ETRI between 1987 and 2000. Since Sept. 2002, he is with the School of Electrical Engineering, Kookmin University, Seoul, Korea. His research interests are IMT-advanced, Convergence services, sensor networks, and convergence networks.